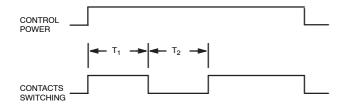
Features

- ± 0.1% Repeatability
- 8-Pin Octal Plug-In
- Knob with Calibrated Scales
- Impact Proof Dust Cover
- 2-Timing Ranges
- IC Hybrid Circuitry for Timing



OPERATIONS

RECYCLE TIMING – The first delay period begins when input voltage is applied. At the end of the first delay, or "OFF" period, the internal relay pulls in, and the second delay, or "ON" period begins. When the second delay period ends, the relay drops out. This recycling sequence will continue until the removal of input voltage. When input voltage is removed, the relay drops out.



AC OPERATED						
NTE Type No.	Nom. Voltage	Contact Arr.	Input Cur. Nom.	Max. Contact Cur. @ 28VDC or 120VAC	Diag No.	
R38-11A10-120K	120VAC	DPDT	25mA	10A	D19	
R38-11A10-120L	120VAC	DPDT	25mA	10A	D19	

ACCESSORIES				
MOUNTING STYLES	DESCRIPTION	NTE TYPE NO.		
SURFACE MOUNT	8-PIN OCTAL	R95-101		
PANEL MOUNT	8-PIN OCTAL	R95-118		
DIN RAIL MOUNT	8-PIN OCTAL	R95-113		
DIN RAIL MOUNT	8-PIN OCTAL	R95-181		

R38 Series



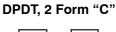
DPDT, 10 Amp Repeat Cycle Timer.

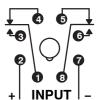
2.875 (73.02)

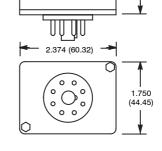
D19

Alternate Knob Style

.563 (14.3)







Electrical Specifications

Contact

Rating: 10 Amp @ 120 VAC, 8 Amp @ 30 VDC 1/3 HP @ 120 VAC 1/2 @ 240 VAC

Life: 500,000 operations @ 120 VAC, 10A resistive 1,000,000 operations @ 120 VAC, 5A resistive 2,000,000 operations @ 120 VAC, 2A resistive

Input

Nominal Input voltage: 120 VAC

Steady state input current: 20mA @ 120 VAC

Timing

Timing adjustment ranges available:

On (T_1) Off (T_2)

Repeat Accuracy

 \pm 0.1% \pm 33 mS AC

Percent Timing change over temperature & voltage range:

± 10%

Reset Time: 100 mS max

Protection

Transient: UL 508 surge test, 5000V for 50 mS

Dielectric Breakdown

Coil To Contact: 1500 VAC Across Open Contact: 1000 VAC

Environmental Characteristics

Operating: -10° C to $+55^{\circ}$ C Storage: -55° C to $+85^{\circ}$ C

Weight

Std: 5 oz (132 grams) approx